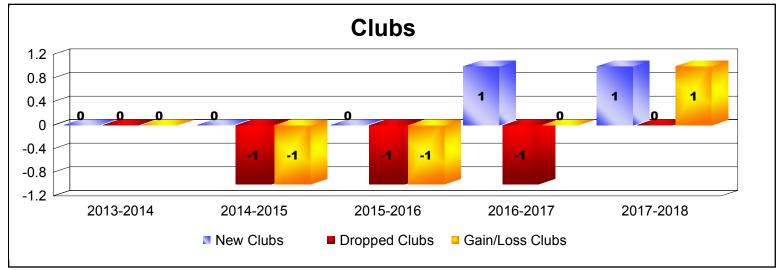
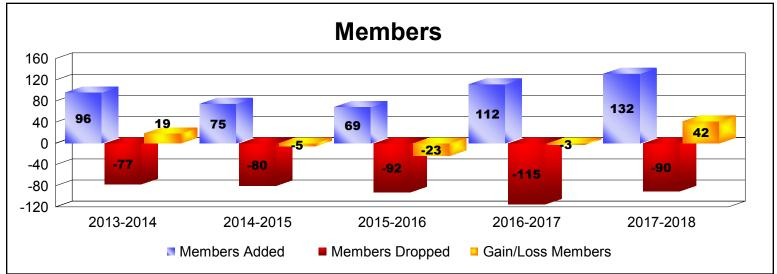
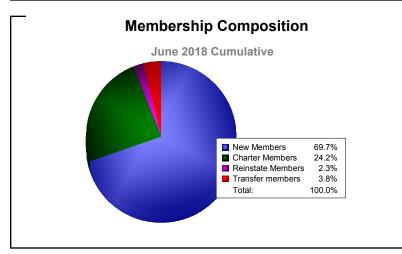
District S 1

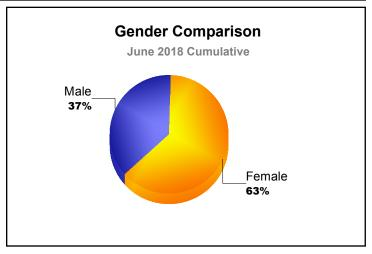
As of June 2018 Cumulative

Year	New Clubs	Dropped Clubs	Gain/ Loss Clubs	New Members	Charter Members	Reinstate Members	Transfer Members	Total Member Added	Total Members Dropped	Gain/ Loss Members
2013-2014	0	0	0	85	2	9	0	96	-77	19
2014-2015	0	-1	-1	69	0	4	2	75	-80	-5
2015-2016	0	-1	-1	63	1	5	0	69	-92	-23
2016-2017	1	-1	0	71	23	16	2	112	-115	-3
2017-2018	1	0	1	92	32	3	5	132	-90	42
Average	0	-1	0	76	12	7	2	97	-91	6









MBR0065 Page 1 of 1 8/27/2018 9:27:51AM